(2227:TT)



Yulon Nissan Motor Co., Ltd.

Nov. 21th, 2018



Safe Harbor Notice

- 1. This document is provided by Yulon Nissan Motor Co., Ltd. (the "Company"). Except for the numbers and information included in the Company's financial statements, the information contained in this document has not been audited or reviewed by any accountant or independent expert. The Company makes no express or implied representations or warranties as to the fairness, accuracy, completeness, or correctness of such information or opinions. This document is provided as of the date herein and will not be updated to reflect any changes hereafter. The Company, its affiliates and their representatives do not accept any responsibility or liability for any damage caused by their negligence or any other reasons, nor do they accept responsibility or liability for any loss or damages arising from the use of this document or the information contained herein or anything related to this document.
- 2. This document may contain future prospection statements, including but not limited to all statements that address activities, events or developments that the Company expects or anticipates to take place in the future based on the projections of the Company toward the future, and various factors and uncertainness beyond the Company's control. Therefore, the actual results may differ materially from those contained in the forward-looking statements.
- 3. This document is not and cannot be construed as an offer to purchase or sell securities or other financial instruments or solicitation of an offer.
- 4. The copy right of this document belongs to the company and its affiliates. This document may not be directly or indirectly reproduced, redistributed or forwarded to any other person and may not be published in whole or in part for any purpose.

AGENDA





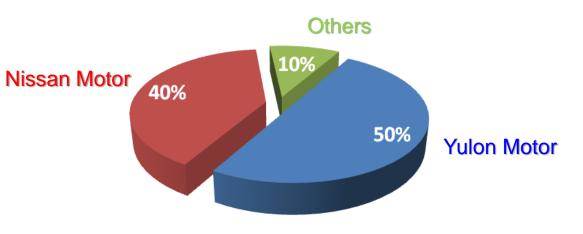






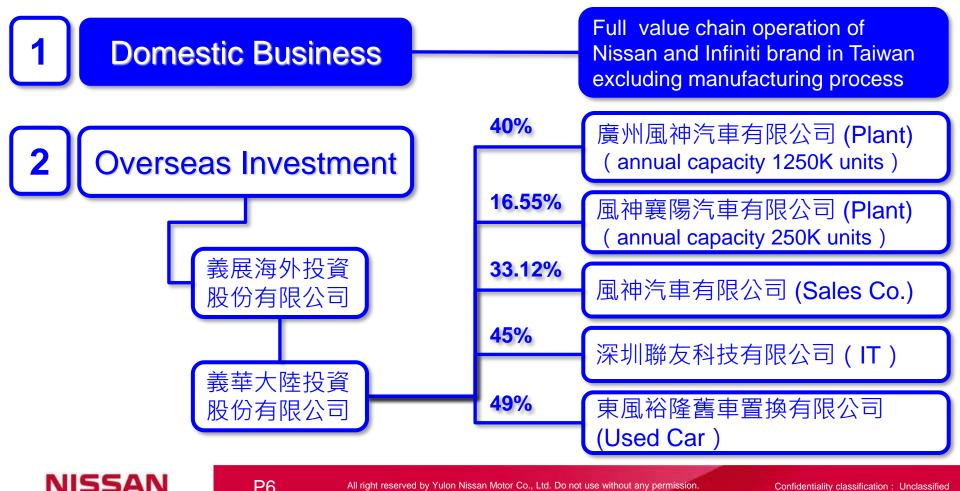
Yulon-Nissan Motor profile

- Company name : Yulon-Nissan Motor Co., Ltd.
- Establishment date : Oct. 22nd , 2003
- Chairman : Kenneth, K.T. Yen
- President : Leman, C.C. Lee
- Capital : 3 billion NTD
- Employee Number : 423 (2018/10/31)
- Shareholder structure :



Operation Scope

- 1. Full value chain operation of Nissan and Infiniti brand in Taiwan excluding manufacturing process
- 2. Joint cooperation with DongFeng Motor for PRC market development



P6

Corporate Vision

Become the benchmark company of "Product Innovation" & "Service Innovation" in the Cross-strait Auto Industry




INFINITI- Imported Luxury Models



P8

NISSAN- Imported Models





P9

NISSAN- Domestic Models









All right reserved by Yulon Nissan Motor Co., Ltd. Do not use without any permission.

INFINITI – QX50

THE ALL-NEW QX50 THIS IS YOU. AMPLIFIED.


動 見 超凡

INFINITI EMPOWER THE DRIVE

規格配備以實車為準




INFINITI – The Newest Marketing Program QX50



NISSAN

P1<u>3</u>

NISSAN – KICKS Launch



NISSAN

P14

All right reserved by Yulon Nissan Motor Co., Ltd. Do not use without any permission.

KICKS features (1)



P15

KICKS features (2)



NISSAN

P16

All right reserved by Yulon Nissan Motor Co., Ltd. Do not use without any permission.

NISSAN – TIIDA_2019 Model Year





NISSAN – SENTRA_2019 Model Year

SENTRA 全新上市 設享 再進化

標配6 SRS輔助氣囊及VDC-

NISSAN

P18

All right reserved by Yulon Nissan Motor Co., Ltd. Do not use without any permission.

SENTRA

NISSAN – JUKE_2019 Model Year




NISSAN

P19

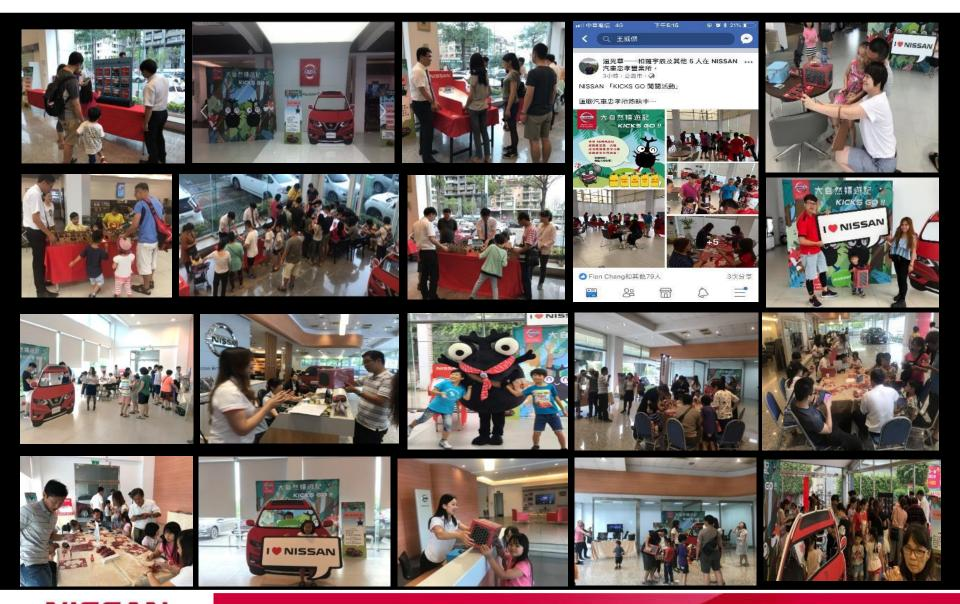
All right reserved by Yulon Nissan Motor Co., Ltd. Do not use without any permission.

NISSAN-The Newest Marketing Program



All right reserved by Yulon Nissan Motor Co., Ltd. Do not use without any permission.

NISSAN-The Newest Marketing Program



NISSAN

P21

All right reserved by Yulon Nissan Motor Co., Ltd. Do not use without any permission.

NISSAN-The Newest Service Program



NISSAN

NISSAN-The Newest Service Program

詳情請見NISSAN官網

NISSAN · 全車系全品牌輪胎











Consolidated Statements of Comprehensive Income

Currency:K\$NTD

	2013		2014		2016		2017		2018Q	3
Net Sales	31,486,050	100.0%	33,176,837	100.0%	34,860,446	100.0%	33,221,774	100.0%	22,931,710	100.0%
Gross Profit	5,448,850	17.3%	4,321,661	13.0%	5,061,230	14.5%	6,183,770	18.6%	4,215,173	18.4%
Operating Expenses	3,616,656	11.5%	3,536,563	10.7%	3,859,193	11.1%	4,108,082	12.4%	3,155,578	13.8%
Operating Income	1,832,179	5.8%	786,229	2.4%	1,202,037	3.4%	2,075,688	6.2%	1,059,595	4.6%
Income before Taxes	8,806,890	28.0%	8,026,677	24.2%	5,586,104	16.0%	8,003,421	24.1%	5,756,592	25.1%
Tax Expenses	1,506,893	4.8%	1,502,918	4.5%	955,489	2.7%	1,360,921	4.1%	1,400,287	6.1%
Income after Taxes	7,299,997	23.2%	6,523,759	19.7%	4,630,615	13.3%	6,642,500	20.0%	4,356,305	19.0%
Earings Per Share	24.33	-	21.75	-	15.44	-	22.14	-	14.52	_
Cash Dividend (NTD)	19.47	-	30.00	-	22	-	21.0	-	-	_
Dividend Paid Out Ratio	80.0%	-	137.9%	_	142.5%	-	94.8%	-	_	_

Consolidated Balance Sheets

Currency:K\$NTD

	2012	2013	2014	2016	2017	2018Q3
Current Assets	14,954,714	18,135,802	16,262,960	12,843,955	8,783,713	8,430,411
Fund and Investmemt (Long-term Equity)	10,379,966	14,989,267	17,734,336	14,659,211	15,251,359	13,912,622
Property, Plant and Equipment	37,182	39,962	42,387	94,878	92,768	83,382
Other Assets	1,958,517	2,153,934	2,466,864	2,141,704	1,648,947	1,786,142
Total Assets	27,330,379	35,318,965	36,506,547	29,739,748	25,776,787	24,212,557
Current Liabilities	3,150,089	5,172,523	6,369,203	6,310,765	2,545,626	2,321,326
Other Liabilities	3,564,997	5,105,965	3,206,832	1,874,640	2,036,537	3,153,631
Total Liabilities	6,715,086	10,278,488	9,576,035	8,185,405	4,582,163	5,474,957
Capital Stock	3,000,000	3,000,000	3,000,000	3,000,000	3,000,000	3,000,000
Capital Surplus	6,129,405	6,129,405	6,129,405	6,129,405	6,129,405	6,129,405
Retained Earnings	12,389,954	15,700,634	16,384,208	12,387,086	12,440,237	10,503,634
Other Adjustments	-904,066	210,438	1,416,899	37,852	-375,018	-895,439
Total Shareholders' Equity	20,615,293	25,040,477	26,930,512	21,554,343	21,194,624	18,737,600
Book Value / Share	68.7	83.5	89.8	71.8	70.6	62.5

NISSAN



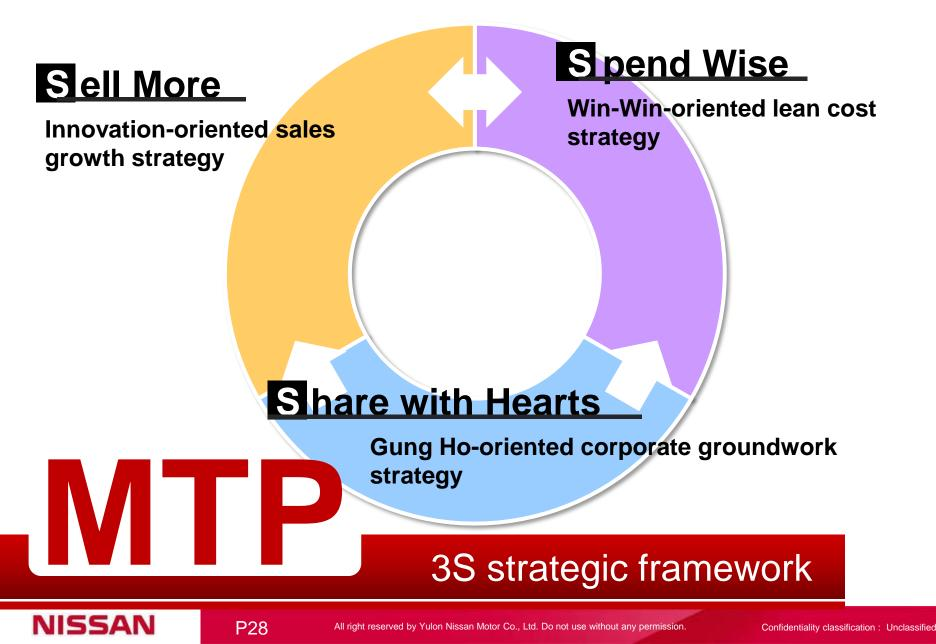


Core Strategy





MTP Strategic Framework



Strengthening Service Competitiveness



All right reserved by Yulon Nissan Motor Co., Ltd. Do not use without any permission.

Confidentiality classification : Confidential

NISSAN INTELLIGENT MOBILITY

Intelligent Driving

Zero Collision

主要包含兩大類功能

- 行車安全科技
- 自動駕駛



功能舉例: MOD:移動物體偵測系統 Moving Object Detection BSW:盲點警示系統 Blind Spot Warning RCTA:後方車側警示系統 Rear Cross Traffic Alert LDW:車道偏移警告系統 Lane Departure Warning

> 透過安全科技、自駕科技 帶來更自信的駕馭樂趣

Intelligent Power

Zero Emission

- <u>HEV 系統</u> 油電混和系統,透過動能和電能轉 換減少排碳
- <u>EV系統e-Power</u> 發展純電之電動車 · 更有效抑制碳 排放



全電動車之動力配置,帶給駕駛創新、 興奮感受,更能帶來乾淨、更有效率 的用車環境 **Intelligent Integration**

Integration

- MID行車資訊整合 汽車行駛狀況即時回報)
- <u>CAR PLAY</u> 汽車手機互聯
- <u>Vehicle to building</u>
 汽車與建築物連結,包含充電、相 關物聯網資訊更新等





透過感應器、衛星、大數據整合行車路況於未來達到完全自動駕駛輔助之境界

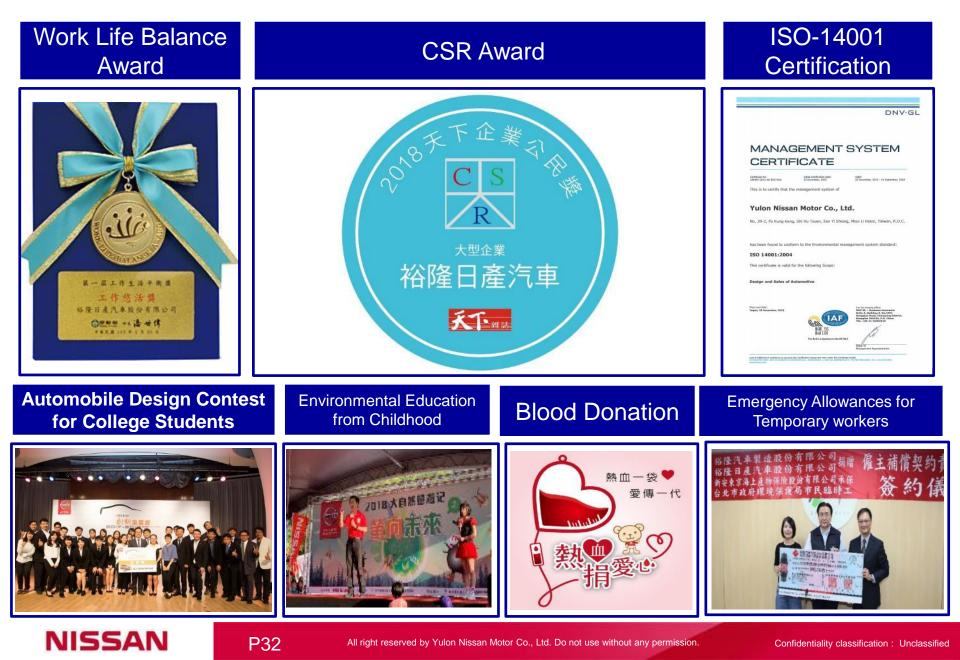
NISSAN

NISSAN INTELLIGENT MOBILITY



NISSAN

Corporate Social Responsibility

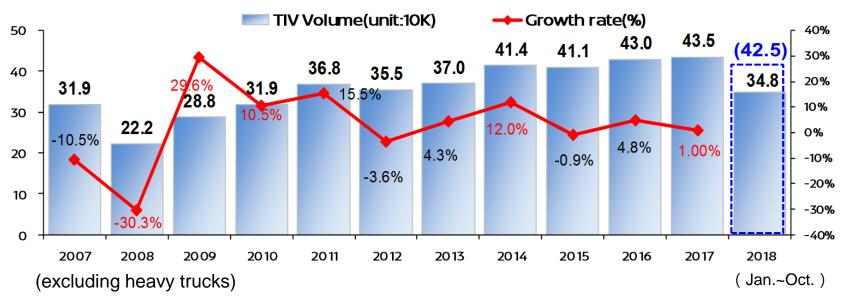








Taiwan automobile market status



Benefited from the stable growth of private investment and the expansion of public investment, not only retail and catering industries but also labor market has the steady development. Therefore, Taiwan's annual economic growth is forecasted to reach 2.69% in 2018.

The vehicle sales volume decreased 1.8% from January to October in 2018. In addition, considering China-US trade war, military pension reform, national election, and the mitigation of the commodity tax support program, the annual TIV for 2018 is expected conservatively to reach 425,000 units (excluding heavy trucks).



PRC automobile market status



THANK YOU FOR YOUR ATTENTION



NISSAN

P36

All right reserved by Yulon Nissan Motor Co., Ltd. Do not use without any permission.